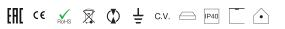
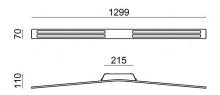
Lama_S



Ceiling Lights | 220-240 V 156 topLED 45 W DC - 45 W AC | CRI 85 **7110**







Technical data		
Construction year	2018	
Туре	Surface	
Installation position	Ceiling	
Installation environment	Indoor	
Light Source	LED	
Optics	General Lighting	
Light emission direction	downward and	
Power	45 W	
Source lumens	3241 lm	
Frequency	50 - 60 Hz	
CCT / Tone	3000 K	
Colour rendering index	85 Ra	
C.C. / C.V.	AC	
Safety class	1	
IP	IP40	
Glow wire test	850°	
Direct mounting on normally flammable surfaces	Yes	
CE	Yes	
Driver included	Driver	
Dimmable article	No	
Directional	No	
Tilting	No	
Walk-over	No	
Drive-over	No	
Cable included	No	
Resin potting	No	
Type of light emission	Double emission	
Net weight	4.300 Kg	

Finishing casing	
Material	Aluminium
Colour	black RAL 9005
Processing	Coating
Finishing diffuser	
Material	PC
Colour	opaline



Ceiling Lights | 220-240 V | 156 top LED 45 W DC - 45 W AC | CRI 85 | Base $\bf 7110$

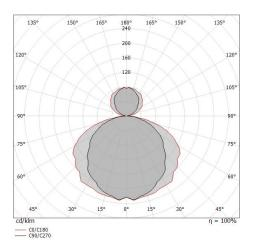
Double emission ceiling lights for indoor application. The warm white LED light source with a general lighting light distribution is composed of 156 topled LEDs with CCT of 3000 K and a CRI 85; the source luminous flux is 3241 lm, with a 72.0 lm/W nominal luminous efficacy.

The device body is made of aluminium and features a black ral 9005 finish, processed by means of coating; the diffuser is made of PC. The ingress protection degree is IP40; the total weight is of 4.300 kg.

The total absorbed power is 45 W.

The device features protection class I and can be ceiling-mounted.

Compliant with the EN 60598-1 standard and its specific provisions.



3.0 Distance [m]	9.31 16.57 Cone diameter [m]	E(C0) E(C90)	57.2° 70.1° Illumina	60 5 1 nce [[x]
2.5	7.76 13.81	E(0°) E(C90) E(C0)	57.2° 70.1°	86 7 2
2.0	6.21 11.05	E(C0)	57.2° 70.1°	134 11 3
1.5	4.66 8.29	E(0°) E(C0)	57.2° 70.1°	239 20 5
1.0	3.10 5.52	E(C0) E(C0)	57.2° 70.1°	537 44 11
0.5	1.55 2.76	E(C0) E(C90) E(C90)	57.2° 70.1°	2148 178 44

CO/C180 (Half-peak divergence: 140.2°)	
C90/C270 (Half-neak divergence: 114.4°	1

Illuminotechnical Features	
Light Output Ratio (LOR)	74 %
Source lumens	3241 lm
Delivered lumens	2414 lm
Consumption	45 W
Luminaire efficacy	53 lm/W
Colour temperature	3000 K
Standard Deviation of Colour Matching	3 Step MacAdam
Colour rendering index	85 Ra
Junction temperature (lighting fixture)	80
Standard Operating Ambient Temperature	25
LED Life / Failure Ratio	
L80 B20 C0 80000h	

UGR	
UGR axial	11.2
UGR transversal	18.7
X=4H Y=8H	S=0.25H
Reflection factor	70/50/20

OPTICAL		
Light distribution simmetry	Symmetrical 2	
C0/C180 optics	140°	
C90/C270 optics	114°	