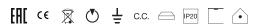
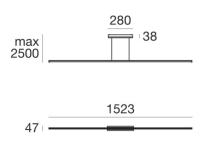
## Straight\_P1



Pendant Luminaires | 220-240 V | topLED 18 W 350 mA | CRI 90 **8201** 







Aluminium

Finishing casing

Material

Colour

Technical data		
Туре	Surface	
Installation position	Ceiling	
Installation environment	Indoor	
Light Source	LED	
Circuit structure	topLED	
Optics	General Lighting	
Power	18 W	
Source lumens	2279 lm	
Frequency	60 - 50 Hz	
CCT / Tone	2700 K	
Colour rendering index	90 Ra	
AC / DC	AC	
Safety class	1	
IP	IP20	
Glow wire test	850°	
Direct mounting on normally flammable surfaces	Yes	
CE	Yes	
ETL	No	
Fire Rated (BS 476 PT21 compliant)	No	
Driver included	Driver	
Emergency mode	No	
Motion sensor	No	
Directional	No	
Tilting	No	
Walk-over	No	
Drive-over	No	
Cable included	No	
Resin potting	No	
Type of light emission	Single emission	

Processing	Coating
Finishing diffus	er
Material	PC
Colour	opaline
Finishing moun	ting frame
Material	Iron
Colour	embossed white RAL 9003
Processing	Coating

embossed white RAL 9003

## Straight\_P1



## Pendant Luminaires | 220-240 V | topLED 18 W 350 mA | CRI 90 **8201**

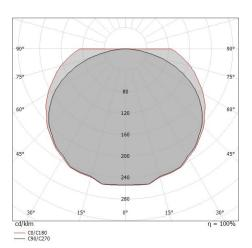
Single emission pendant luminaires for indoor application. The warm white LED light source with a general lighting light distribution is composed of 150 topled LEDs with CCT of 2700 K and a CRI 90; the source luminous flux is 2279 lm, with a 126.6 lm/W nominal luminous efficacy.

The device body is made of aluminium and features a embossed white ral 9003 finish, processed by means of coating; the diffuser is made of PC; the mounting frame is made of iron, with a embossed white ral 9003 finish, processed by means of coating. The ingress protection degree is IP20; the total weight is of -- kg.

The total absorbed power is 18 W.

The device features protection class I and can be ceiling-mounted.

Compliant with the EN 60598-1 standard and its specific provisions.



0.5	2.09 3.51	E(C90) E(C90)	64.4° 74.1°	801 33 8
1.0	4.17 7.02	E(0°) E(C90) E(C0)	64.4° 74.1°	200 8 2
1.5	6.26 10.53	E(0°) E(C90) E(C0)	64.4° 74.1°	89 4 1
2.0	8.35 14.04	E(0°) E(C90) E(C0)	64.4° 74.1°	50 2 1
2.5	10.44 17.55	E(0°) E(C90) E(C0)	64.4° 74.1°	32 1 0
3.0	12.52 21.06	E(0°) E(C90) E(C0)	64.4° 74.1°	22 1 0

Illuminotechnical Features	
Light Output Ratio (LOR)	34 %
Source lumens	2279 lm
Delivered lumens	790 lm
Consumption	18 W
Luminaire efficacy	43 lm/W
Colour temperature	2700 K
Standard Deviation of Colour Matching	3 Step MacAdam
Colour rendering index	90 Ra
Junction temperature (lighting fixture)	80
Standard Operating Ambient Temperature	25
LED Life / Failure Ratio	
L80 B20 C0 80000h	

UGR	
X=4H   Y=8H	S=0.25H
Reflection factor	70/50/20
UGR transversal	< 16
UGR axial	< 16

OPTICAL			
Light distribution simmetry	Asymmetrical		
C0/C180 optics	148°		
C90/C270 optics	129°		